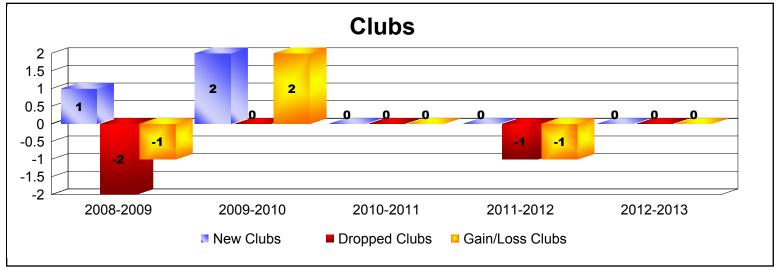
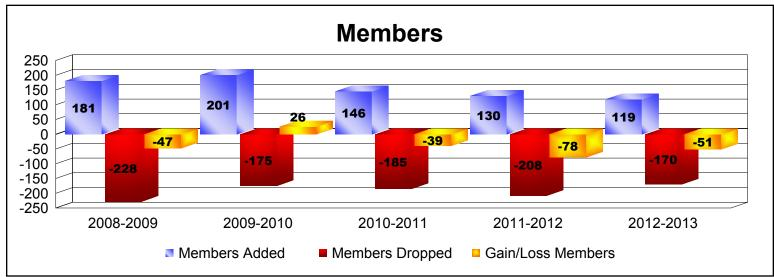
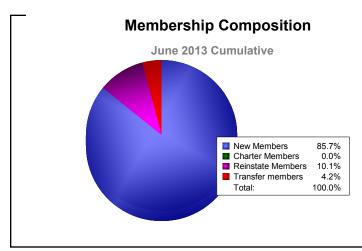
District 14 G

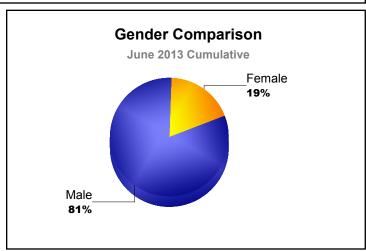
As of June 2013 Cumulative

Year	New Clubs	Dropped Clubs	Gain/ Loss Clubs	New Members	Charter Members	Reinstate Members	Transfer Members	Total Member Added	Total Members Dropped	Gain/ Loss Members
2008-2009	1	-2	-1	138	30	3	10	181	-228	-47
2009-2010	2	0	2	120	73	4	4	201	-175	26
2010-2011	0	0	0	135	0	6	5	146	-185	-39
2011-2012	0	-1	-1	119	0	7	4	130	-208	-78
2012-2013	0	0	0	102	0	12	5	119	-170	-51
Average	1	-1	0	123	21	6	6	155	-193	-38









MBR0065 Page 1 of 1 9/12/2013 11:17:47AM